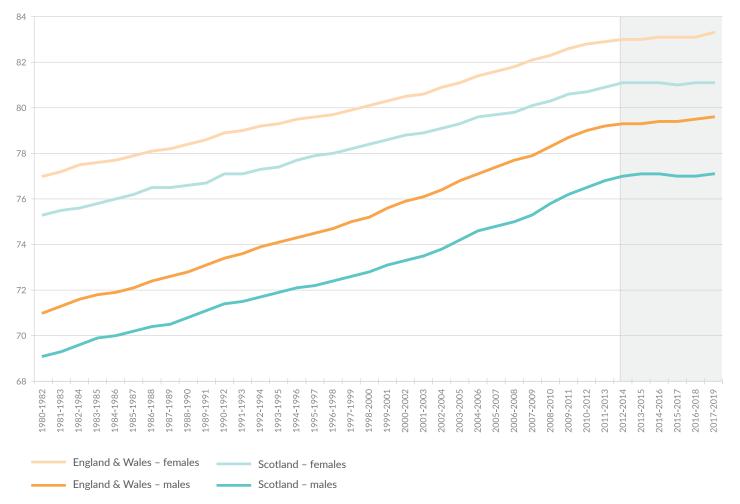
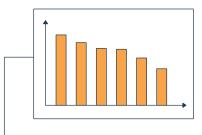


In a fair and wealthy society, we should all be living longer. But in the UK, life expectancy has stalled.

In high-income countries life expectancy has increased markedly over time^{2,3}. However, many studies have shown that across the UK this improvement in life expectancy and mortality rates has stalled since approximately 2012⁴⁻⁷. An example of this stalling is shown in Figure 1.

Figure 1: Trends in life expectancy in Scotland and England & Wales 1980-2019





Life expectancy and mortality rates

The animation refers to life expectancy, while this fact sheet references both life expectancy and (age-standardised) mortality rates. While they may sound different, they are actually very similar measures based on exactly the same data: they both provide information about the number and age of people dying in society, but are presented in different ways¹.

It's not because we've reached a 'natural' limit — it's not just an ageing population. In fact, other countries' life expectancy rates are still improving.


Life expectancy continues to increase in other high income countries such as Japan and South Korea⁵. Furthermore the greatest changes to life expectancy have been observed in more deprived communities of the UK where life expectancy is already considerably lower than national figures, and therefore nowhere near any kind of 'natural limit'.

Life expectancy is a measure of the overall health of the population. It's not personal, and it doesn't predict the future. It measures the average age that people die at every year.

Life expectancy is sometimes misunderstood to be a prediction of how long someone born today will live. Calculated from data on the number of people in the population and the number dying at different ages, in reality it is a summary statistic of mortality that reflects the age that people, on average, are currently dying¹. It's a reliable benchmark for how well society is doing.

Since the 1800s, life expectancy has gone up and up and up. But in the UK around 2012 — it stopped. Life expectancy plateaued. It might not sound like a catastrophe, but it shows that something fundamentally wrong is happening in society. This has only happened before at times of crisis: WW1, WW2, the Spanish Flu pandemic.

Life expectancy is an important measure of the health of a population. In high income countries, it has improved consistently over time due to advances in society: better living conditions, public health interventions (e.g. vaccination programmes), medical advances and more. Changes to these trends are therefore a huge cause for concern. Indeed, across Europe the only major exceptions to this otherwise improving trend have been times of war, the current (COVID-19) and previous (Spanish influenza) pandemics, and particular societal crises such as what occurred in the former USSR in the 1990s^{2,3,8}.



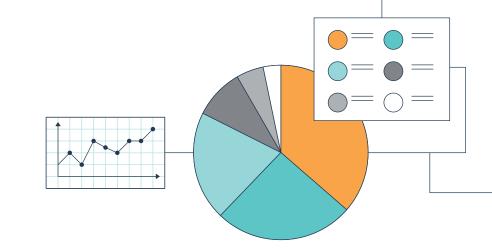
The data show that while average life expectancy is stalling, it's actually getting worse for the least well-off.

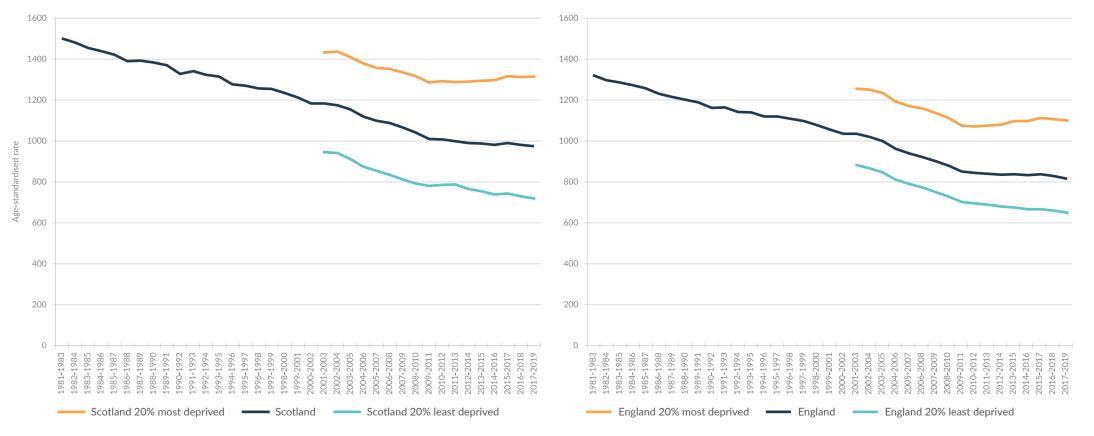
Researchers have found that this is happening all over the UK.

Figure 2 shows not only the overall stalling of improvement in mortality rates in Scotland and England, but also increasing death rates among those living in areas categorised as the 20% most socioeconomically deprived in each country. Further evidence of this, and of the resulting widening of mortality inequalities in society, has been shown for Scotland^{4,6}, England⁹, Northern Ireland⁴, and Wales¹⁰.

Figure 2: Trends in female mortality rates: Scotland, England and their 20% most and least deprived populations

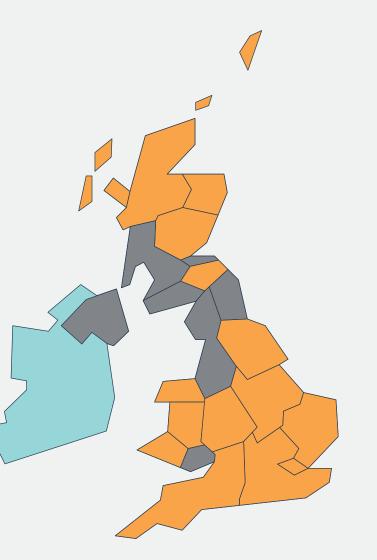
Rolling three-year averages per 100,000 population





And it affects almost all ages, all genders, and almost all causes of death.

Detailed 'decomposition analyses' have shown all age groups, genders and the vast majority of causes of death to have been affected by the mortality changes: this has been shown for both Scotland¹¹ and England¹², as well as in other parts of the UK¹⁰.

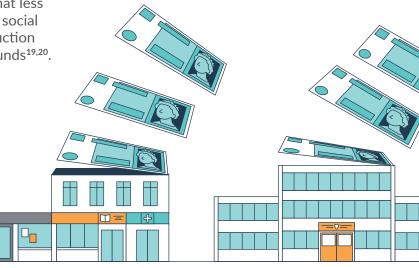


There is a strong body of scientific evidence to suggest that UK government austerity policies are to blame. Billions of pounds have been cut from public services and social security, leaving people without a safety net.

Without support, people are swept up by a rising tide of poverty. They're dragged under by decreased income, poor housing, poor nutrition, poor health and social isolation.

There is international evidence of the association between different types of 'austerity' policies and health outcomes¹³⁻¹⁶. Moreover, there is a wealth of evidence from within the UK of the adverse effects on health (and related outcomes) of the particular form of austerity implemented in the UK from 2010 onwards, first by the Conservative-Liberal Democrat coalition, and then continued under subsequent Conservative Westminster administrations. These policies initially aimed to cut c.£85 billion from public spending by 2021¹⁷, including c.£47 billion from the social security budget alone¹⁸. However, estimates of the final scale of the cuts vary considerably. While it seems likely that less than this amount had been cut from social security payments by 2021, the reduction still adds up to tens of billions of pounds^{19,20}. Such policies impact on the population in a number of important ways:

- cutting the absolute income of the poorest and most vulnerable (i.e. those in receipt of support from the state);
- reducing (or removing) a variety of important local government services relevant to other, key, 'social determinants' of health e.g. housing, education, employment etc.;
- and impacting on levels of health and social care provided to sections of the population.



Consequently different studies have highlighted impacts on population health that are consistent with well understood causal pathways between such social determinants and health outcomes.

For example, austerity has been associated with:

- increased levels of poverty, evidenced not only by trends in child and adult poverty levels²¹⁻²³, but also in terms of associated increases in levels of homelessness²⁴ and the use of foodbanks²⁵: the links between poverty and poor health are of course profound and well evidenced²⁶;
- higher levels of stress and poor mental health^{27,28}, including among certain groups of the population particularly affected by the cuts²⁹; there are well established links between poor mental health and adverse physical health^{30,31};
- increased death rates at different ages^{11,12}, with the role of changes to health and social care shown to be implicit for some population groups^{32,33};
- increased rates of particular causes of death, including those associated with key services such as addictions³⁴;
- ultimately, changes in levels of overall life expectancy across the UK^{35,36}.

It is important to note that although the COVID-19 pandemic has exacerbated these trends since 2020, the changes commenced almost a decade ago, around 2012: thus the pandemic is not the cause of the overall changes of concern.

This tragedy is not inevitable.

Austerity is a choice — and we can choose to fix it. People in power need to act, to make our society more equal and equitable. Government needs to increase public spending to make sure that vital public services and the social security system can meet our needs.

You can read a set of policy recommendations, aimed at different levels of government, which we believe are required to address the issue, here **gcph.co.uk/life-expectancy**.



References

¹ For a precise definition of life expectancy, please see: Office for National Statistics (ONS). Life Expectancy releases and their different uses. https://www.ons.gov.uk/peoplepopulationandcommunity/ healthandsocialcare/healthandlifeexpectancies/articles/ lifeexpectancyreleasesandtheirdifferentuses/2018-12-17 (Accessed March 2022)

² Leon D.A. Trends in European life expectancy: a salutary view. International Journal of Epidemiology 2011; 40 (2): 271–277

³ McCartney G., Walsh D., Whyte B., Collins C. Has Scotland always been the 'sick man' of Europe? An observational study from 1855 to 2006. European Journal of Public Health 2012; 22 (6): 756-760

⁴ Walsh D., McCartney G., Minton J., Parkinson J., Shipton D., Whyte B. Changing mortality trends in countries and cities of the UK: a population-based trend analysis. BMJ Open 2020; 10: e038135

⁵ Fenton L., Minton J., Ramsay J. et al. Recent adverse mortality trends in Scotland: comparison with other high-income countries. BMJ Open 2019; 9: e029936

⁶ Fenton L., Wyper G.M., McCartney G., Minton, J. Socioeconomic inequality in recent adverse all-cause mortality trends in Scotland Journal of Epidemiology & Community Health 2019; 73: 971-974

⁷ Hiam L., Harrison D., McKee M., Dorling D. Why is life expectancy in England and Wales 'stalling'? Journal of Epidemiology & Community Health 2018; 72: 404-408

⁸ Ciment J. Life expectancy of Russian men falls to 58. BMJ 1999; 319 (7208):468

⁹ Rashid T, Bennett JE, Paciorek CJ, et al. Life expectancy and risk of death in 6791 communities in England from 2002 to 2019: high-resolution spatiotemporal analysis of civil registration data. Lancet Public Health 2021; 6(11): e805-e816

¹⁰ Currie J, Boyce T, Evans L, Luker M et al. Life expectancy inequalities in Wales before COVID-19: an exploration of current contributions by age and cause of death and changes between 2002 and 2018. Public Health. 2021 Mar 15;193:48-56

¹¹ Ramsay J, Minton J, Fischbacher C, Fenton L, Kaye-Bardgett M, Wyper GMA, Richardson E, McCartney G. How have changes in death by cause and age group contributed to the recent stalling of life expectancy gains in Scotland? Comparative decomposition analysis of mortality data, 2000-2002 to 2015-2017. BMJ Open 2020; 10(10): e036529 ¹² Bennett JE, Pearson-Stuttard J, Kontis V, et al. Contributions of diseases and injuries to widening life expectancy inequalities in England from 2001 to 2016: a population-based analysis of vital registration data. Lancet Public Health 2018; 3: e586–97

¹³ Rajmil L., Fernández de Sanmamed M-J. Austerity Policies and Mortality Rates in European Countries, 2011–2015. American Journal of Public Health 2019; 109: 768-770

¹⁴ Toffolutti V., Suhrcke M. Does austerity really kill? Economics & Human Biology 2019; 33: 211-22

¹⁵ van der Wel K.A,. Saltkjel T., Chen W.H., Dahl E., Halvorsen K. European health inequality through the 'Great Recession': social policy matters. Sociology of Health & Illness 2018; 40(4): 750-768

¹⁶ Broadbent P., McCartney G., Walsh D., Katikireddi S.V., Gallagher C. Is austerity responsible for the stalled mortality trends across many high-income countries? A systematic review. Forthcoming

¹⁷ Office for Budget Responsibility. Economic and Fiscal Outlook: March 2013. London: OBR, 2013

¹⁸ Scottish Government. Welfare Reform (Further Provision) (Scotland) Act 2012: annual report 2017. Edinburgh: Scottish Government; 2017

¹⁹ Beatty C., Fothergill S. Welfare reform in the United Kingdom
2010–16: Expectations, outcomes, and local impacts. Soc Policy Admin.
2018; 52: 950– 968

²⁰ Beatty C., Fothergill S. The uneven impact of welfare reform: the financial losses to places and people. Sheffield: Sheffield Hallam University; 2016

²¹ Joseph Rowntree Foundation (JRF). UK Poverty 2020/21the leading independent report. York: JRF; 2021

²² Reed H., Stark G. Forecasting Child Poverty in Scotland. Edinburgh: Scottish Government; 2018

²³ Taylor-Robinson D., Lai E.T.C., Wickham S., et al. Assessing the impact of rising child poverty on the unprecedented rise in infant mortality in England, 2000–2017: time trend analysis. BMJ Open 2019; 9: e029424

²⁴ Loopstra R., Reeves A., Barr B., Taylor-Robinson D., McKee M., Stuckler D. The impact of economic downturns and budget cuts on homelessness claim rates across 323 local authorities in England, 2004–12. Journal of Public Health 2016; 38 (3): 417–425

²⁵ Prayogo E., Chater A., Chapman S., Barker M. et al, Who uses foodbanks and why? Exploring the impact of financial strain and adverse life events on food insecurity, Journal of Public Health 2018; 40 (4): 676–683 ²⁶ Marmot M, Wilkinson RG. Social determinants of health: the solid facts (Second edition). Denmark: World Health Organization; 2003

²⁷ Wickham S., Bentley L., Rose T., Whitehead M., Taylor-Robinson D., Barr B. Effects on mental health of a UK welfare reform, Universal Credit: a longitudinal controlled study. Lancet Public Health 2020; 5(3): e157-e164

²⁸ Cherrie M, Curtis S, Baranyi G, Cunningham N, Dibben C, Bambra C, Pearce J. A data linkage study of the effects of the Great Recession and austerity on antidepressant prescription usage. Eur J Public Health 2021; 31(2): 297-303

²⁹ Katikireddi SV, Molaodi OR, Gibson M, Dundas R, Craig P. Effects of restrictions to Income Support on health of Ione mothers in the UK: a natural experiment study. Lancet Public Health 2018; 3(7): e333-e340

³⁰ Russ T.C., Hamer M., Starr J.M., Kivimäki M., Batty G.D. Association between psychological distress and mortality: individual participant pooled analysis of 10 prospective cohort studies. BMJ 2012;345:e4933

³¹ Batty G.D., Russ T.C., Stamatakis E., Kivimäki M. Psychological distress in relation to site specific cancer mortality: pooling of unpublished data from 16 prospective cohort studies. BMJ. 2017 Jan 25;356:j108

³² Loopstra R., McKee M., Katikireddi S.V., Taylor-Robinson D., Barr B., Stuckler D. Austerity and old-age mortality in England: a longitudinal cross-local area analysis, 2007-2013. Journal of the Royal Society of Medicine 2016; 109(3): 109-16

³³ Watkins J., Wulaningsih W., Da Zhou C., Marshall D.C., et al. Effects of health and social care spending constraints on mortality in England: a time trend analysis. BMJ Open 2017 ;7(11): e017722

³⁴ Koltai J., Martin McKee M., Stuckler D. Association between disability-related budget reductions and increasing drug-related mortality across local authorities in Great Britain. Social Science & Medicine 2021; 284: 114225

³⁵ Richardson E, Fenton L, Parkinson J, Pulford A, Taulbut M, McCartney G, Robinson M. The effect of income-based policies on mortality inequalities in Scotland: a modelling study. Lancet Public Health. 2020 Mar;5(3):e150-e156

³⁶ Alexiou A, Fahy K, Mason K. et al. Local government funding and life expectancy in England: a longitudinal ecological study. Lancet Public Health 2021; 6(9): e641-e647



For more information visit: gcph.co.uk/life-expectancy

Design by mediaco-op.net