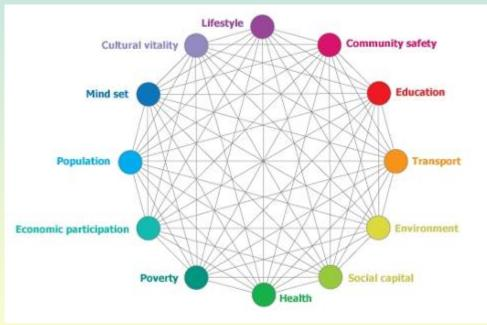




Understanding Glasgow: the Glasgow Indicators project



Bruce Whyte Glasgow's Healthier Future Forum 11 31 March 2001, Glasgow Science Centre



A quick summary....

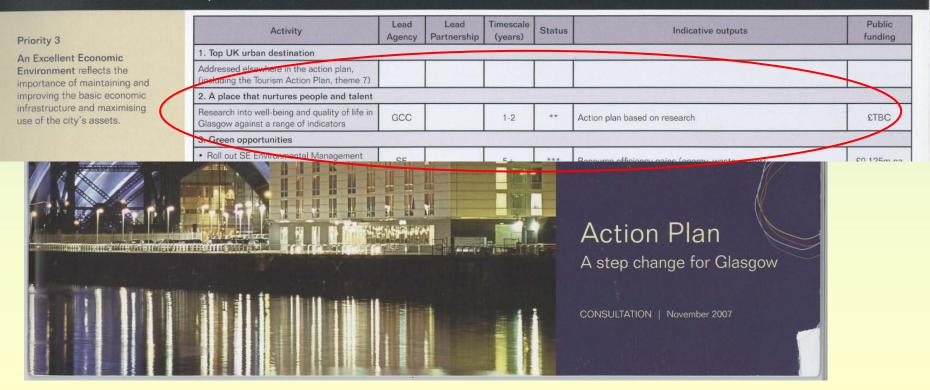
- Background
- Aims and Model
- Similar sites
- Progress
- Next Steps



City Strategy Action Plan

A Step Change For Glasgow - Action Plan 2007

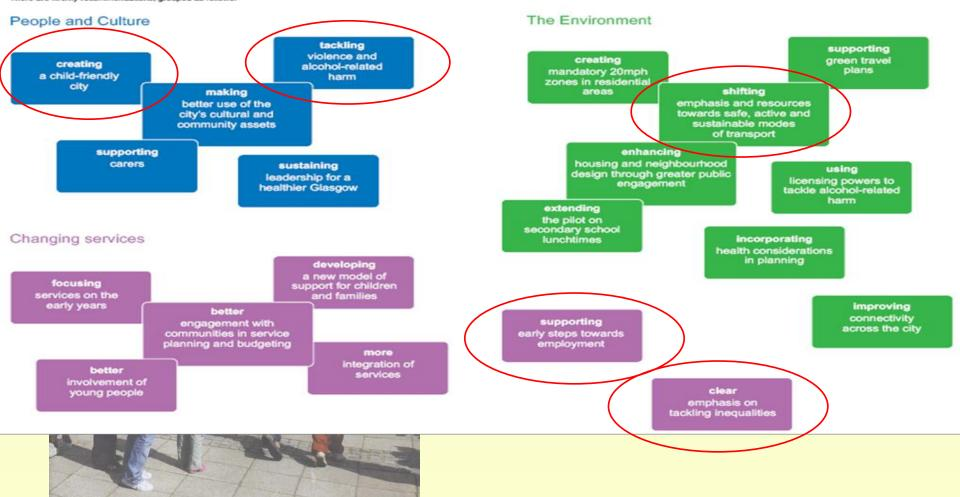
SUPPORTING THEMES | Priority 3: Excellent Economic Environment



Growing a Healthier Glasgow Health Growing a Healthier Glasgow

There are twenty recommendations, grouped as follows:

FI





Relevant GCPH work

Let Glasgow Flourish

Community health profiles

- Miniature Glasgow
- Comparison with other European Regions
- Glasgow Effect
- Culture and Health





John Strang, City Chamberlain of Glasgow from 1834-1863

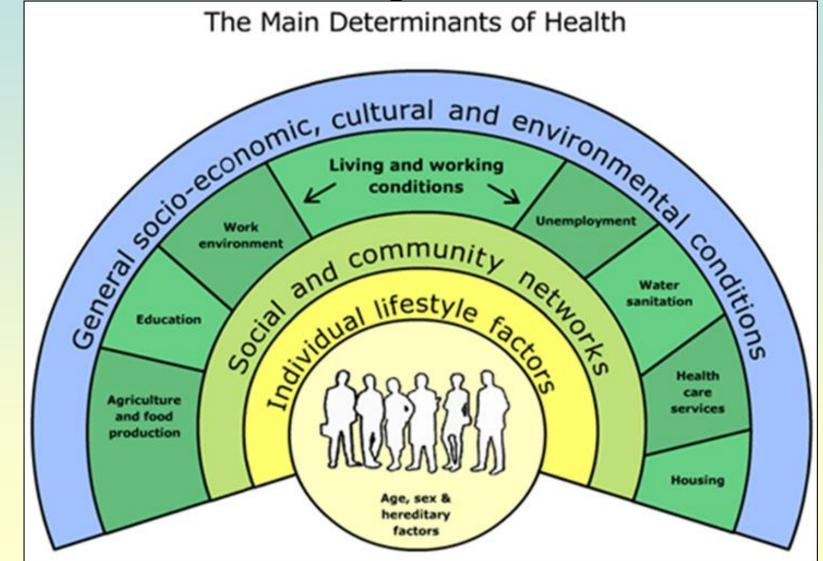
• "... he spent much time and labour in exhibiting its wonderful progress in the admirable "Vital Statistics" and other reports and tables he annually produced - a kind of work never before attempted. "



Source: Memoirs and portraits of one hundred Glasgow men http://gdl.cdlr.strath.ac.uk/mlemen/mlemen090.htm



The Case for health and well-being indicators



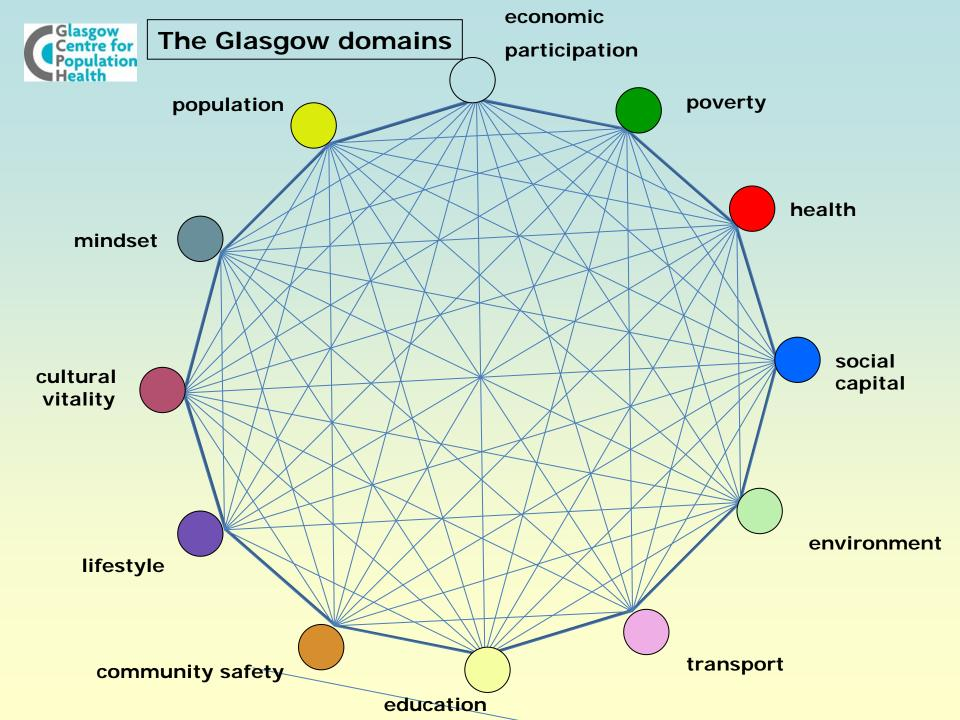
Dahlgren and Whitehead



Aims

To create an accessible resource that will:

- inform a wide audience about the wellbeing of Glasgow's population across a range of domains
- allow progress to be monitored
- encourage civic engagement in the crosscutting issues that face the city





Guiding Principles

A *basket of indicators*, rather than one index, representing a dynamic interlinked view of the city

Focus on themes that are clear priorities for the city

Providing a strategic overview

Trends to be monitored over time

Inequality, or difference, within the city to be monitored

Comparisons to be made to other comparator *UK cities* and to *European cities* where possible



Similar work

- Boston Indicators project
- Quality of Life Indicators (Audit Commission)
- London Health Commission Indicators



Boston indicators project The Boston Foundation http://www.bostonindicators.org/Indicators2008/

Glasgow

HIGHLIGHTS

Sector Homepage

Key Trends

Accomplishments & Developments

Challenges

Innovations

INDICATORS AT-A-GLANCE

GOALS & MEASURES

1.1 Metro Boston's Competitive Edge in Civic Vitality

1.2 High Rates of Social Capital

> 1.2.1 Trust in neighbors, Boston residents

1.2.2 Civic engagement and social and racial trust, Massachusetts

1.2.3 Volunteer activity, Boston and Massachusetts

1.3 Demographically Representative Leadership

1.4 High Rates of Voter Participation

1.5 Healthy Race and Community Relations

1.6 Stability and Investment in Neighborhoods

1.2.3 Volunteer activity, Boston and Massachusetts

Why is this important?

The breadth of volunteer activity within a community directly reflects its wealth of social capital and generosity. Volunteering not only provides important and much needed services to organizations, but bridges individual volunteers to each other and the greater community. Boston offers many and various opportunities for civic-minded people to volunteer their time to support nonprofit efforts. <u>Boston Cares</u>—which recruits, trains and matches volunteers of all ages and backgrounds with needed services—is Boston's largest volunteer organization and it is used here as a proxy measure.


How are we doing?

Volunteers in Greater Boston logged a total of 109,338 hours of service in 2007 and 2008, according to Boston Cares, one of the largest and broadest coordinator of volunteer activity in Greater Boston. In 2008, volunteers contributed 60,679 volunteer hours ---a 125% increase over 2007 and a 212% increase since 2004. Between 2004 and 2008 Boston Cares has increased its school and nonprofit partners from 107 to 182 and the number of corporate teams from 82 to 129. In a major 2008 survey of almost 4,000 active Boston Cares volunteers, members reported that as a result of volunteering: 80% were motivated to become more involved with volunteering or other community service; 79% had increased awareness of social issues; 78% had an increased understanding of communities; 76% felt a strong sense of accomplishment; 72% felt that they had grown as a person. According to the Corporation for National & Community Service, there were more than 28,000 national service volunteers serving in Massachusetts in 2008, including more than 7,000 Senior Corps volunteers, more than 2,100 AmeriCorps volunteers and more than 19,000 Learn and Serve America participants.



"Volunteer hours contributed with Boston Cares, Boston, 1991-2006"

Learn More





Local Quality of Life Indicators Audit Commission, Aug 2005

In this report, the quality of life indictor sets – which are similar, but more extensive than those we propose - were seen to provide "an overarching 'snapshot' of the key issues that local authorities and their partners need to consider" and the following potential uses of such data were identified:

- Paint a picture of quality of life issues locally;
- Facilitate comparisons of performance between different areas;
- Stimulate debate and raise public awareness;
- Inform local sustainable community strategies and local area agreements;
- Review, justify and set local objectives and priorities;
- Monitor change and assess and evaluate progress over time; and
- Enhance partnership working, shared ownership and joint action.



...the use of

health and well-being indicators in London

- Gail Findlay London Health Commission
- Grant Pettitt Health Policy Team, Greater London Authority





10 High-Level Indicators

- Unemployment
- Ethnicity and Unemployment
- Educational Attainment
- Unfit Homes
- Domestic Burglary
- Air Quality
- Road Traffic Accidents
- Life Expectancy
- Infant Mortality
- Self Assessed good health



Progress

- 4 seminars through 2010
- Led by GCPH with support and commitment from a range of partners:
 - Glasgow City Council
 - Glasgow's Community Planning Team
 - Community Safety Glasgow
 - Glasgow Life
 - The International Futures Forum
 - NHS Greater Glasgow and Clyde
 - ...and many others through the seminars
- Site launched on 18th January 2011



IN MAL THOUGHTS

- · NEWLEATION ENSY /INTUINE
- · CLEAN SIMPLE ENSY TO GRASP NAMIGATION GAT , OVERVICE BULCY
- KEN MAEYEON AVENGE UBIT DWK (LKE-Y O RECOV)

/ LOOKS GOOD, LIKE HEADINGS

- WAL SECTOR PARSPECTOR How tours it BE INCLIDED MEERINANDOD NOUS BE DEVERTIMET
- · LOUE INGY FEELS LIKE IF COUND DEN 3D-
 - DATA WEARE KEY FARTURED CE OF CELINE WARTE VD. Y MART WORD!
 - ACCESS B PRIMITRY DATA ON DIE -23 SPROUDDEND AVAILABLE FINITES MANAGEABLE IN LANCTO RANDATA OUTING STRE

INTER THOUGHTS

- KEEF TRACK WE AND DATH UP BOTHE CHARGER OF WHELE MOUSER TO THREAD UP)
 LIKE LINE TO TABLE & STRATCHIES
- SCALE T NUMBERS OF DATIS + DANBORED +
- · COLLING INTELLIGENCE A KEY LINERATOREDITE
- · A MAINS AT WHOM? PARAMEN
- DEPOCRATINES INFORMATION · BOLLOON CIVIC CONVERTION C LINKS, BENERN ISSUES-HOW DANNE THESE BESIDEE -





www.internationalfuturesforum.com



Transport

"The improvement in city conditions by the general adoption of the motor car can hardly be overestimated. Streets clean, dustless and odourless, with light rubbertyred vehicles moving swiftly and noiselessly over their smooth expanse...."

Scientific American 1899







Understanding Glasgow: the Glasgow Indicators project

www.understandingglasgow.com



Workshop Tasks

Thinking ahead...identify key **trends**

.....what might be **shocks** for Glasgow e.g. global recession, severe and changing weather, escalating fuel prices, famine, trade disruption, etc...

....what would be your **concerns** if a shock occurred



Next Steps

- Development of children's indicators in 2011
- Adding European comparisons
- Content development improvements and addressing perceived gaps
- Site functionality more interactive content (maps, graphing, and films)
- Capturing Glasgow voices through film and using the concept of a 'digital quilt'
- Dissemination activities locally, nationally and with international contacts and networks
- Use of site and indicators to develop new thinking e.g. through scenario planning sessions
- Developing education potential of site for teaching and as a research resource



Feedback and Potential Uses

Comments from around the world

- "A major achievement to have brought all this together, and more to the point, to have brought all the people together around this shared enterprise."
- "Congratulations on accomplishing such an accessible, informed, and inviting portal into the universe of Glasgow life. Even a few minutes of banging around in it brought forth empathy, concern with where things seem to stand and a creative juice or two."
- "What a fantastic tool for anyone interested in Glasgow and cities anywhere."
- "This is a nice piece of work, even if somewhat depressing. I wonder if there is an index of remedial actions and a progress measurement tool ?"
- "Very Interesting and very original! I can see from the population figures that you give why shrinking a city without necessarily framing the process as a decline becomes an interesting challenge in urban management."

Local views

- "Very elegantly presented, and a holistic picture of Glasgow's realities urgently needed."
- "a one stop shop for information from across the main partners of the city"
- a research resource for "papers, presentations, evaluations and funding applications"
- "demonstration to students as to how quickly they can drill down to finite data and expand to contextual info and policies".