Victoria Barby Sustainable Development Manager Scottish Parliament

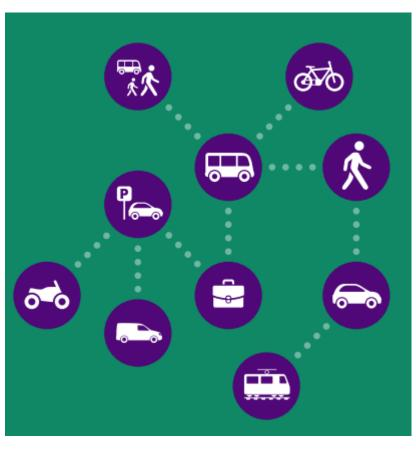


Sustainability Team Sgioba So-sheasmhachd

Resilience & Sustainability Group

Helping to plan, develop & deliver resilient & sustainable solutions

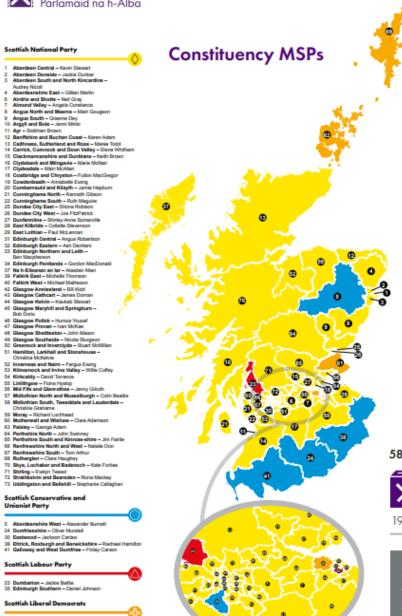






36 Edinburgh Western - Alex Cole-Hamilton 61 North East Fife - Willie Rennie 62 Orkney Islands - Liam McArthur 69 Shetland Islands - Beatrice Wishart

2021 Scottish Parliament Election Results



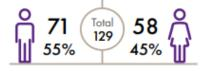
MSPs by Party



MSPs by Gender

Conservative

and Unionist



Turnout

58.2% | 49.4% | 51.7% | 50.4% | 55.6% | 63.5%









Green

Liberal



At a Scottish Parliament election, each voter has two votes - one for their constituency and one for their region. There are 73 constituency MSPs and 56 regional MSPs in total.
MSPs are elected using the Additional Member System,
which is a form of proportional representation.

Regional MSPs



Mid Scotland

Contact Details







- 9	Richard Leonard
	Stephen Kerr
	Monica Lennon
	Graham Simpson
	Mark Griffin
	Meghan Gallacher
- 4	Gillian Mackay

	Pauline McNeill
•	Anas Sarwar
•	Annie Wells
	Patrick Harvie
	Paul Sweeney
•	Pam Duncan-Glancy
	Dr. Sandesh Gulhane

Windshoods and Islands

-	
	Douglas Ross
	Edward Mountain
	Rhoda Grant
	Donald Cameron
	Ariane Burgess
	Jamie Halcro Johnston
_	Emma Boddick

Lathian

M	id Scotland and Fife
٠	Murdo Franer
•	Liz Smith
•	Claire Baker
•	Mark Ruskell
•	Dean Lockhart
٠	Alex Rowley
•	Alexander Stewart

N	orth East Scotland
٠	Liam Kerr
٠	Michael Marra
•	Douglas Lumeden
◉	Maurice Golden
ē	Maggie Chapman
•	Tess White

South Scotland

9	Colin Smyth
	Craig Hoy
۰	Carol Mochan
	Brian Whittle
	Sharon Dowey
•	Emma Harper
9	Martin Whitfield

9	Neil Bibby
ī	Russel Finday
9	Katy Clark
6	Jamie Greene
ē	Ross Green
ö	Paul O'Kane
5	Pam Gosal

Travel considerations at the Parliament



- City centre location
- 1 campus
- Ok ish transport links
- 129 MSPs separate businesses
- Business days
- Recesses

Figure 1. Main mode of transport to the Scottish Parliament

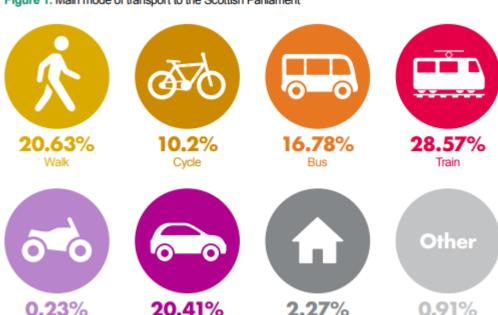


Figure 2. Annual commuting versus homeworking emissions across all passholderss (for context, the average person in the UK emits 13 tonnes of CO2e per year).



"Flexible working lets me avoid busy times, making cycling to work easier and safer"



Figure 3. Views on introducing a target to reduce business travel (%).

Motorcycle



Data taken from 2022 Travel Survey and <u>Sustainable Development Impact</u>
Assessment Tool

441 respondents to survey:

SPCB staff 66%; MSP staff 25%; MSP 5%; contractors 2%; media 1%; other 1%.

Work from home

Data from the survey was extrapolated over 3191 SP passholders. Home working calculated using data from survey and 2022 DEFRA emission factors. Further details on carbon can be found in our <u>Carbon Management Plan</u>.

Scottish Parliament Travel Initiatives

- ✓ Active travel champions
- ✓ Bike repair sessions
- Showers and changing rooms
- ✓ Drying Rooms
- ✓ Cycle2Work scheme
- ✓ Online travel routes
- Season ticket loan

"We will have a sustainable, inclusive, safe and accessible transport system, helping deliver a healthier, fairer and more prosperous Scotland for communities, businesses and visitors."

"Although business travel for the Scottish Parliament might be small compared to other organisations, it is important we set ambitious targets to set an example for other organisations and do our bit to tackle the climate crisis".

What next?

- 66% reduction in carbon emissions by 2026 (scope 1, 2 and water, waste and business travel)
- Net Zero by 2038 (scope 1, 2 and water, waste and business travel)
- Net Zero by 2045 (all emissions)
- Sustainable Travel Plan
- Business Travel Policy, Processes and Practices
- Embedding Sustainability thinking into NWOW